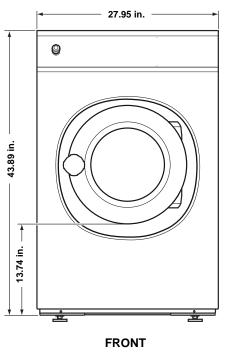
## **Machine Dimensions and Specifications**

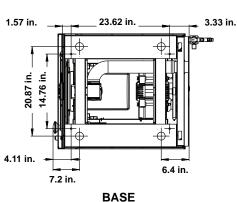
**Model SYN020** 

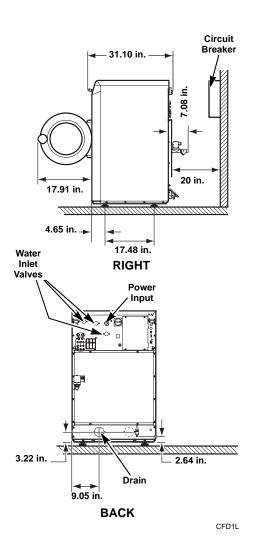


Equipment specifications are subject to change without notice.

## **Dimensions and Foundation Requirements**







## **Electrical Specifications**

Voltage Designation					Non-Electric Heat Machines (Standard)		
Code	Voltage	Cycle	Phase	Wire	Full Load Amps	Breaker (Non Fused)	AWG
Χ	200-240	60	1 or 3	2 (L1, L2 or L1, N)	6.7	10	14

## Water, Drain and Weight Specifications

Drain: Number (Size)	1 (3 in.)		
	3 (3/4 in.)		
Fill Water Inlets:			
Number (Size)	2 standard, 1 optional		
Weight: Not (Cross)	408 lbs.		
Weight: Net (Gross)	(441 lbs.)		
Side Clearance:	0.79 in. (minimum)		